

# **Product Specifications**

Receiving card

**HD-R512T** 

V1.1 20201208



# 1. Overview

R512T, on-board 12\*HUB75E ports, compatible with R500/R508/R512/R512S/R516/R612, etc.

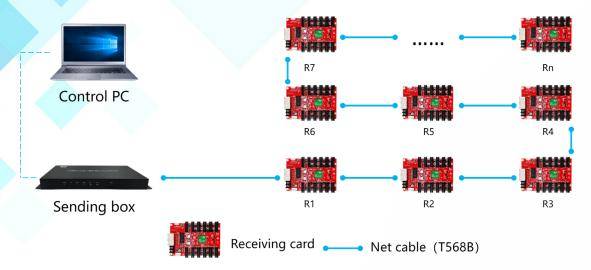
#### 2. Parameters

With sending	Dual-mode sending box, Asynchronous sending card,		
card	Synchronous sending card, Video processor of VP series.		
Module type	Compatible with all common IC module, supported most PWM IC module.		
Scan mode	Supports any scanning method from static to 1/64 scan		
Communication method	Gigabit Ethernet		
Control range	Recommend: 65,536 pixels (128*512)		
	Outdoor module width ≤256, Indoor module width ≤128		
Multi-card connection	Receiving card can be put in any sequence		
Gray scale	256~65536		
Smart setting	A few simple steps to complete the smart settings, through the screen layout can be set to go with any alignment of the screen unit board		
<b>Test functions</b>	Receiving card integrated screen test function, Test display brightness uniformity and display module flatness.		
Communication distance	Super Cat5,Cat6 network cable within 80 meters		
Port	5V DC Power*2,1Gbps Ethernet port*2, HUB75E*12		
Input voltage	4V-6V		
Power	5W		

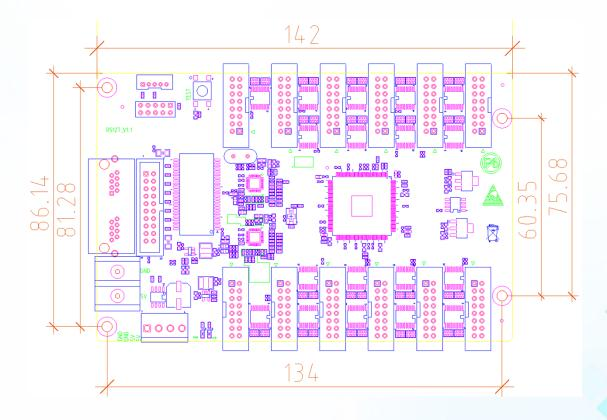
# 3. Connection Method



Connection diagram of connecting R512S with display player box:

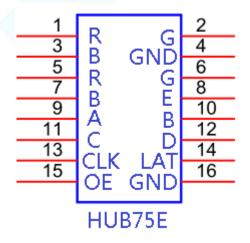


### 4. Dimensions

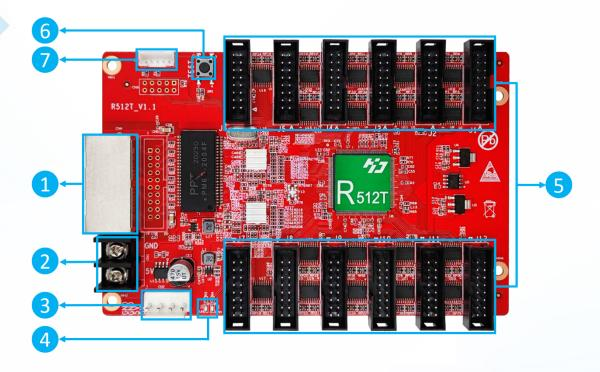


#### 5. Interface Definition





# 6. Appearance Description



- ①: Gigabit Ethernet port, used to connect the sending card or receiving card, the same two network ports are interchangeable,
- ②: Power interface, can be accessed with  $4.5V \sim 5.5V$  DC voltage;
- ③: Power interface, can be accessed with  $4.5 \text{V} \sim 5.5 \text{V}$  DC voltage; (②,③ connect one of them is ok.)



- ④: Work indicator, D1 flashes to indicate that the control card is running normally; D2 flashes quickly to indicate that Gigabit has been recognized and data is being received.
- (5): HUB75Eport, connect to the modules,
- 6: Test button, used to test display brightness uniformity and display module flatness.
- (7): External indicator light, run light and data light.

# 7. Technical Parameters

	Minimum	Typical	Maximum	
Rated voltage(V)	4.2	5.0	5.5	
Storage temperature(°C)	-40	25	105	
Work environment temperature(°C)	-40	25	80	
Work environment humidity (%)	0.0	30	95	
Net weight (kg)	0.091			
Certificate	CE, FCC, RoHS			

#### **Precautions**

- 1) ensure the system long-term stable running, please keep to use the standard 5V power supply voltage.
- 2) Different production batches, color appearance and labels may be different.